



IT Services

+27(0)16 950 9111
it_support@vut.ac.za



Tnoodle

Student Self-Service – How to Login to MOODLE

IMPORTANT: Note that if it is your First time Logging in **AND** you have not yet **UPDATED** the Default Password, please update your password first before accessing Moodle. Kindly follow the process in **STEP 1 and STEP 2**. If you have done this already, kindly **SKIP to STEP 3**.

Step 1. Update Password Link

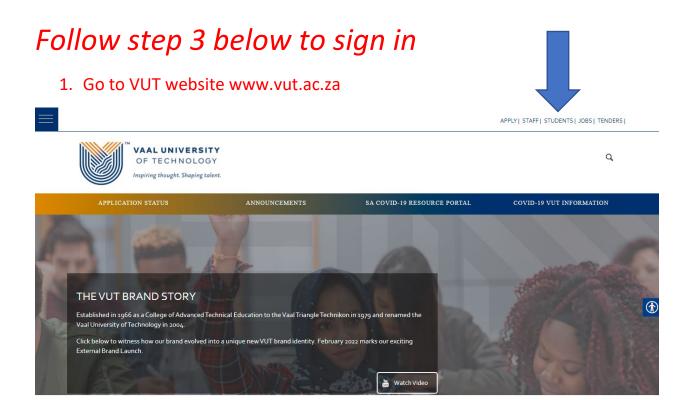
Click here to Update Password


For step by step guide click here

Step 2. Register Security Question in order to reset own password in future.

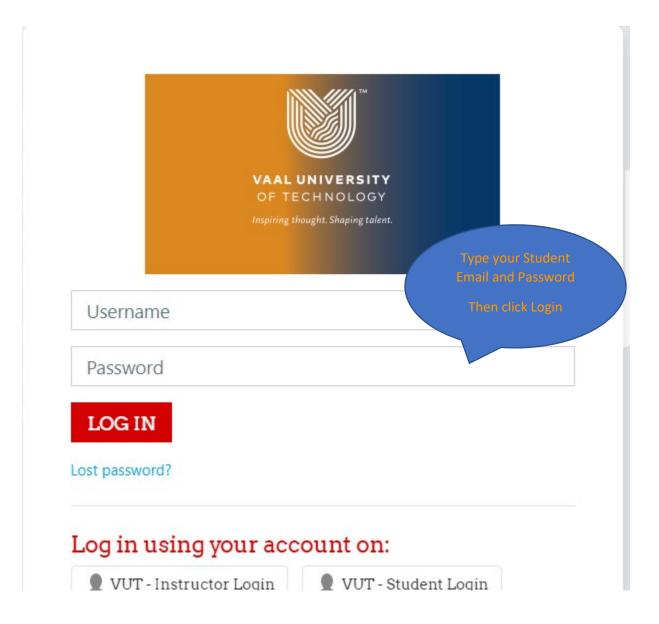
Click here to Register

For step by step guide click here









Step 4. If you have forgotten your Password

Click here to Reset Password

For step by step guide click here

Step 5. If you still cannot login after following above steps

Contact Help Desk

it support@vut.ac.za

NB: 24hr turnaround time for emails.

016 950 9111

Operating Hours: 07:45am – 4:30pm Weekdays Closed on Weekends Closed on Holidays